ΕΧΔ



Sleek, modern and lightweight, EXA is a functionally simple, sleek armchair for working, collaborating and meeting. The architectural aluminium structure, with flowing lines inspired by nature, gives it a distinctive personality and the sophistication required in modern executive and meeting environments.

Featuring an intuitive tilt mechanism and a mesh or upholstered backrest that instantly adapts to support the user, the chair gives a dynamic support and achieves the versatility needed for today's changing work styles.

The distinctive alluminum structure is available in black, white or polished finish. The backrest is available in a range of selected meshes or fully upholstered.

## FINISHES

## Base & sctructure finishes

### M1 colours



Uphositery: Available in all fabrics and leathers indicated in our finishes book.

## Finishes book <u>+info</u>

### ENVIRONMENT & HEALTH

INCLASS production processes are certified according to environmental standards ISO 14001 in order to minimise any impact on the environment. ISO 14001 certificate <u>+info</u>

The products marked achived GREENGUARD Gold Certification with all the fabrics from G1 to G7 <u>+info</u>

### FIRE REQUIREMENTS

The polyurethane foam of the seat meets EN 1021-1 & 2.

\*We recommend the use of wool or non-flammable syntethic fabrics.

\*Please contact our Customer Service department if your project has specific flammability needs or if you need to know if all components comply with the required standards.

#### QUALITY STANDARDS

The quality management system of INCLASS is certified in accordance with ISO 9001 in all the design, manufacturing and sales procedures of its products. ISO 9001 certificate <u>+info</u>

### **PRODUCT CERTIFICATIONS**

UNE-EN 1335-2:2019 - Office furniture. Office work chair. Part 2: Safety requirements.

ANSI/BIFMA X5.1:2017 - Office Seating. Comfort, safety, and durability.

INCLASS products have been extensively tested to exceed industry testing standards at AIDIMME. AIDIMME is member of the European network INNOVAWOOD and its testing laboratories are accredited by ENAC.

#### **COMPANY CERTIFICATIONS & ACCREDITATIONS**

ISO 9001 - Quality management systems ISO 14001 - Environmental management systems FSC® - The mark of responsible forestry. Certificate C194846 AIDIMME Partner - Metal-processing, furniture, wood and packaging technology institute IBV Partner - Valencia Institute of Biomechanics ADVC Membership - Association of Designers of the Valencian Community ENVALORA Membership - Collective System of Extended Producer Responsibility

## WARRANTY

5 years

# Armchair with upholstered backrest (5 spoke aluminum swivel base on casters + gas lift + tilt mechanism)

ΕΧΔ



Swivel task armchair with height adjustable gas lift column and tilt movement. The seat height is adjustable. **Seat:** made with CMHR moulded polyurethane foam with a density of 40 kg/m<sup>3</sup>.

**Backrest:** inner frame in polyamide. Covered with a self-supporting 3D mesh and upholstery fabric or leather. **Movement:** tilt mechanism with the following features: seat height adjustment, back tilt (0 – 12°), backrest tilt lock is possible in the 0° position, tension adjustment in 3 steps via eccentric, individual adjustment for 46 – 136 kgs body weight, aluminum housing.

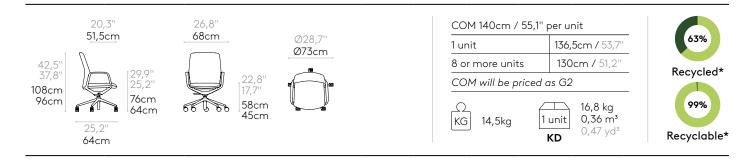
**Upholstery:** in all the fabrics and leathers indicated in our finishes book. If the seat and back are upholstered in fabrics with a different grade the price of the higher one will be charged.

**Structure:** made of cast aluminum. Powder coated in black, white or with a polished finish.

**Base:** the chairs are equipped with a 5 spoke aluminum base finished in the same colour than the structure. **Casters:** Ø65mm twin wheel swivel casters with soft tread as standard. Casters with hard tread are available as an option.



Product with GREENGUARD Gold Certificate.



## Armchair with mesh backrest (5 spoke aluminum swivel base on casters + gas lift + tilt mechanism) Code: EXA0030 - EXA0040 - EXA0050

Swivel task armchair with height adjustable gas lift column and tilt movement. The seat height is adjustable. **Seat:** made with CMHR moulded polyurethane foam with a density of 40 kg/m<sup>3</sup>.

**Backrest:** inner frame in polyamide. Covered with a self-supporting 3D mesh and upholstery fabric or leather. **Movement:** tilt mechanism with the following features: seat height adjustment, back tilt (0 – 12°), backrest tilt lock is possible in the 0° position, tension adjustment in 3 steps via eccentric, individual adjustment for 46 – 136 kgs body weight, aluminum housing.

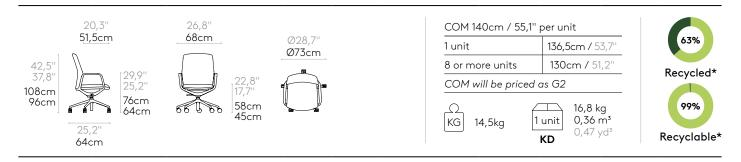
**Seat finishes:** in all the fabrics and leathers indicated in our finishes book. Also in breathable mesh in all the colours of the mesh collections: NETEX and MAXI.

**Backrest finishes:** breathable mesh in all the colours of the mesh collections: NETEX and MAXI. **Structure:** made of cast aluminum. Powder coated in black, white or with a polished finish.

**Base:** the chairs are equipped with a 5 spoke aluminum base finished in the same colour than the structure. **Casters:** Ø65mm twin wheel swivel casters with soft tread as standard. Casters with hard tread are available as an option.



📶 Product with GREENGUARD Gold Certificate.



60cm

# Armchair with upholstered backrest (4 spoke aluminum swivel base + self-return column + tilt movement)

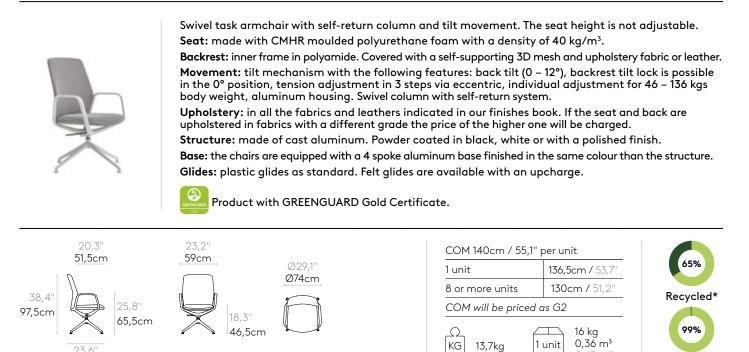
0,47 yd<sup>3</sup>

KD

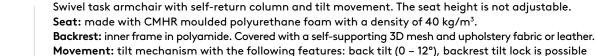
Code: **EXA0020** 

ΕΧΔ

Recyclable\*



# Armchair with mesh backrest (4 spoke aluminum swivel base + self-return column + tilt movement) Code: EXA0060 - EXA0070 - EXA0080



**Movement:** tilt mechanism with the following features: back tilt (0 – 12°), backrest tilt lock is possible in the 0° position, tension adjustment in 3 steps via eccentric, individual adjustment for 46 – 136 kgs body weight, aluminum housing. Swivel column with self-return system.

**Seat finishes:** in all the fabrics and leathers indicated in our finishes book. Also in breathable mesh in all the colours of the mesh collections: NETEX and MAXI.

**Backrest finishes:** breathable mesh in all the colours of the mesh collections: NETEX and MAXI. **Structure:** made of cast aluminum. Powder coated in black, white or with a polished finish. **Base:** the chairs are equipped with a 4 spoke aluminum base finished in the same colour than the structure.

**Glides:** plastic glides as standard. Felt glides are available with an upcharge.



Product with GREENGUARD Gold Certificate.



\* Numbers may vary based on the exact options selected.

# **OPTIONAL ITEMS & ACCESSORIES**

	Code	Description
	EXA0250	Set of 5 twin wheel casters Ø65mm with hard tread (upcharge)
ľ	EXA0280TC	Set of 4 felt glides for 4 spoke aluminum swivel base (upcharge)

EXA0290TC Set of 4 glides for carpet flooring for 4 spoke aluminum swivel base (upcharge)